

THE KNOW-HOW FACTORY



## **TOOL CHANGERS**

## WPR5000 SERIES

#### **MAXIMUM FLEXIBILITY AND EFFICIENCY**

The WPR5000 series tool changer features a flat design, increased repeat accuracy and maximum tightening stroke. The compact design allows optimal use of space, while the high load capacity ensures that even heavy tools weighing up to 500 kg or more can be handled with ease.

# SELECTION GUIDE JUST A CLICK AWAY

#### **Robotics Product Finder**

Find the right product in just a few clicks. Go directly to our Product Finder for robots here.



# WPR5000 SERIES OUR KNOW-HOW – YOUR ADVANTAGES

#### Safer tool changer

The tool changer ensures maximum safety and meets the requirements of Performance Level d, Control Category 3. This is achieved by a spring-loaded piston, self-locking mechanism, optional sensors and other accessories.

#### **Locking kinematics**

A new benchmark for tool changers is set with innovative locking kinematics with locking bolts and extreme rigidity. The extremely flat design guarantees minimal moment load on the robot and allows smaller and more cost-effective robots to be used.

#### **Endless variety**

The energy elements of the WER1500 and WER3000 series allow the standardized transmission of pneumatics, hydraulics, electrical signals, power and communication and much more.



	Connecting flange in accordance with EN ISO 9409-1	Pneumatic energy transfer	Electrical energy transfer
Installation size		[Quantity]	
WPR5040	TK 40	4	optional
WPR5050	TK 50	4	optional
WPR5063	TK 63	6	optional
WPR5080	TK 80	6	optional
WPR5100	TK 100	8	optional
WPR5125	TK 125	10	optional
WPR5160	TK 160	10	optional

## **COMPONENTS AT A GLANCE**

## ROBOTICS

### FOR EVERY AUTOMATION PROCESS

Our portfolio offers you a wide range of robotic technology for industrial and lightweight robotics. It includes robot modules and tool changers, axis compensation modules and collision protection systems, rotary distributors and sensors. Increase the efficiency of your automation processes.

# MATCH END-OF-ARM ECOSYSTEM

The robot module combines mechanical gripping and vacuum gripping. The innovative ecosystem can be integrated quickly and easily.

#### 2

#### **TOOL CHANGERS**

From compact systems to highly modular and flexible systems for industrial applications, you will always find the right tool changer for your application.

## **ENERGY ELEMENTS**

The most important accessory for tool changers. Available for an endless variety of media transmitters, including power, signal, hydraulics and communication, as well as contactless or hot-pluggable energy elements.

## ROTARY DISTRIBUTOR

Integrated slip rings with gold-plated contacts and integrated air transfer units ensure endless rotation in a flat design.

#### 5

#### **AXIS COMPENSATION MODULE**

Positioning inaccuracies of the workpieces are corrected reliably, precisely and with little wear by axis compensation modules in the X-Y plane and the Z-axis.

### 6

#### **COLLISION PROTECTION**

Prevent damage to tools, workpieces or systems that may result from collisions or robot overloads.

## 7

# SENSORS AND POWER SUPPLY

From magnetic field sensors and plug-in connectors to safety valves and quick exhaust valves, we ensure precise monitoring and a safe power supply.



## THE TECHNICAL FEATURES IN DETAIL

## WPR5000 SERIES

#### **SENSING AND SENSOR TECHNOLOGY**

Save additional costs and effort with the integrated piston position sensing system. The sensors are mounted on the side of the stationary part so that no additional space is required. In addition, optionally available loose part sensing is available in the stationary part.

#### **MAINTENANCE-FREE**

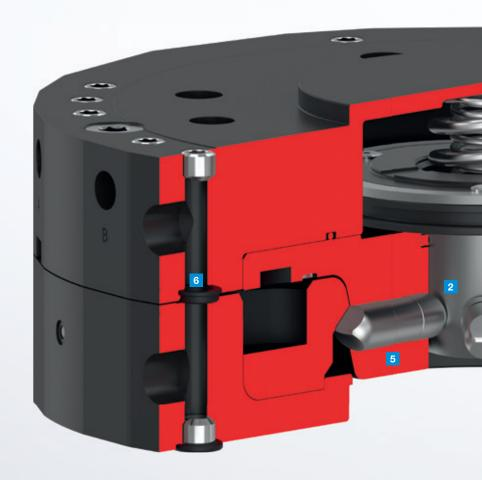
Thanks to lifetime lubrication, the tool changers of the WPR5000 series can be operated without maintenance for up to 5 million cycles, even in the most adverse environmental conditions.

#### 1 ENERGY ELEMENTS

A nearly endless variety of optional energy elements for the transmission of pneumatics, electrical signals and load, communication and hydraulics. The right energy elements for any imaginable transmission scenario.

### 6 INTEGRATED PNEUMATIC FEED-THROUGH

A tubeless connection is possible thanks to the integrated axial and radial pneumatic feed-throughs.



### **5** LOCKING BOLTS

Locking parts made of hardened steel and locking bolts between the stationary and loose parts, which provide a high tightening stroke at maximum forces and torques, are setting a new standard for tool changers.

### 2 SPRING-LOADED LOCKING

Completely redeveloped locking kinematics result in maximum safety combined with absolute precision. All parts of the locking mechanism are made of hardened corrosion-resistant steel, both in the stationary and in the loose part.



## 3 PRE-CENTERING

Pre-centering using conical centering pins on the stationary part ensures smooth changing between the stationary and loose parts while providing extremely high torsional rigidity.

### 4 SAFETY

The WPR5000 series tool changers are extremely safe due to their spring-loaded locking mechanism, which holds the loose part securely to the stationary part even in the event of a pressure drop or an emergency stop.

## **ACCESSORIES**

## WPR5000 SERIES

### **COMPREHENSIVE RANGE OF ACCESSORIES**

The WPR5000 series tool changers offer a comprehensive range of accessories that significantly increase the efficiency and user-friendliness of your automated processes. These accessories allow seamless integration into existing robotic applications and ensure maximum reliability and operating convenience.

#### THE STORAGE STATION

#### Flexibility

Two storage stations have been developed for the WPR5000 series tool changer. With integrated in-plane axis compensation module and secure loose part locking or the classic variant.


#### Safety

The pneumatic spring-loaded locking mechanism integrated into the storage station ensures that the loose part can be placed in almost any spatial direction and is securely locked into it.

#### **Sensors**

The range of accessories is completed by optionally available

entirely without active control using a passive interlock via






### **PISTON POSITION SENSING**

The piston position sensing using 2-point magnetic field sensors enables simple and reliable position monitoring of the locking mechanism. Unlike conventional systems where the sensors are mounted on top of the tool changer, the WPR5000 series features side integration. This maximizes the use of the installation space and minimizes the interference contour of the tool changer.

### **PROGRAMMING TIPS**

The programming tips provide an intuitive and simple way to make the teaching and programming process as easy and efficient as possible for the user. In addition, there are also markings on the storage station and on the suspension system for the loose part that significantly simplify the process of setting up the tool changer on the robot.





## **ALWAYS THE RIGHT TRANSMITTER**

## **ENERGY ELEMENTS**

### **ENDLESS VARIETY**

Energy elements are the most important accessories for tool changers and are essential for the transmission of a wide range of different media from the stationary part to the loose part. All tool changers offer integrated air transfer systems as standard. If larger or smaller cross-sections are needed, energy elements can be used. In addition, almost all media such as load current, signal current, hydraulics and communication can be transmitted using energy elements.

## **ELECTRIC**

For transmitting signal current and load current.



## **HYDRAULIC**

For transmitting hydraulic media and gases.









### **OUR EXPERTISE—YOUR ADVANTAGE**

- > Standardized: Standardized interfaces and a modular design ensure flexible and cost-effective integration into all applications.
- ▶ Integration: Components can be integrated seamlessly into existing systems and processes.
- ▶ Innovative: The most modern technologies for efficient and future-proof solutions.

## **PNEUMATIC**

For transmitting compressed air and vacuum.



## **COMMUNICATION**

For transmitting communications data.



## THE SERIES AT A GLANCE

## ROBOTICS

#### **EXCHANGE**

### MANUAL



#### HWR2000

Connecting flange: Recommended handling weight: Pneumatic energy transfer: Electrical energy transfer:

TK 31.5-TK 50 5 kg-20 kg 4-8-way Optional via energy element



#### **HWR**

Connecting flange: Recommended handling weight: Pneumatic energy transfer: Electrical energy transfer:

TK 63-TK 80 50 kg 6-way Optional via energy element

#### **PNEUMATIC**



#### WWR1000

Connecting flange: Recommended handling weight: Pneumatic energy transfer:

Electrical energy transfer:

TK 160-TK 200 500 kg-1,000 kg Optional via energy element Optional via energy element



#### WPR5000

Connecting flange: Recommended handling weight: Pneumatic energy transfer:

Electrical energy transfer:

TK 31.5-TK 200 10 kg-500 kg 4-10-way integrated, optionally more via energy elements Optional via energy element

### **MAGNETIC**



#### WMR2000

Connecting flange: Recommended handling weight: Pneumatic energy transfer: Electrical energy transfer:

TK 63 14 ka 4-way integrated 10-way integrated

### **AUTOMATIC**



#### FWR-B

Connecting flange: Recommended handling weight: Pneumatic energy transfer: Electrical energy transfer:

TK 40-TK 80 13 kg-29 kg 4-way Optional via energy element

#### COMPENSATE

### **PNEUMATIC**



#### **FGR**

Connecting flange: Recommended handling weight: Deflection in X/Y: Centered holding force:

TK 40-TK 50 10 kg-20 kg 2 mm-4 mm 120 N-250 N



#### XYR1000

Connecting flange: Deflection in X/Y: Centered holding force: TK 40-TK 200 3 mm-12.5 mm 150 N-3,000 N



#### ZR1000

Connecting flange: Deflection in Z: Holding force:

TK 40-TK 200 8 mm-20 mm 250 N-11,500 N



#### ARP

Connecting flange: Recommended handling weight: Deflection in X/Y/Z: Centered holding force:

TK 40-TK 160 3 kg-60 kg 2 mm 170 N-3,000 N

#### **PROTECT**

### **PNEUMATIC**



Connecting flange: Z-axis deflection: Horizontal deflection +/-: TK 50-TK 160 12.5 mm-28 mm 9°-12.5°



#### **CRR**

**CSR** 

Connecting flange: Z-axis deflection: Horizontal deflection +/-:

TK 40-TK 80 8 mm-15 mm 13°-14°

#### **TRANSMIT**

### MANUAL



#### **DVR1000**

Connecting flange: Continuous torque: Pneumatic energy transfer: Electrical energy transfer:

TK 125 4 Nm 8-way 4-pin + PE







#### DVR

Connecting flange: Continuous torque: Pneumatic energy transfer: Electrical energy transfer:

TK 40-TK 160 1 Nm-4 Nm 4-8-way 4-12-pin

#### **ENERGY ELEMENTS**

### **ELECTRICAL**



#### WER1500

1.5 A-3 A Nominal current: 30 V-60 V Operating voltage: 4-36 Number of contacts:



### WER3000

Nominal current: 0.2 A-140 A 24 V-2,000 V Operating voltage: 1-12 Number of contacts:



#### WER4000

150 A Nominal current: Operating voltage: 630 V Number of contacts:

### **PNEUMATIC**



#### WER1500

Number of ports: Flow per port: 270 l/min-900 l/min Connecting thread: M5-G1/4"



#### WER3000

Number of ports: 270 l/min-1,100 l/min Flow per port: Connecting thread: G1/4"-G3/8"



## **WER4000**

Number of ports: 150 l/min-500 l/min Flow per port: M5-G1/8" Connecting thread:

### **HYDRAULIC**



#### **WER3000**

Number of hydraulic couplings: G1/4" Connecting thread: 150 bar Max. operating pressure:



#### **WER4000** Number of hydraulic

couplings: 1-4 G1/4" Connecting thread: 250 bar Max. operating pressure:

### COMMUNICATION



#### WER1500

Connecting thread: Number of contacts:

IO-Link



#### WER3000

12 Mbps-100 Mbps Data rate: Connecting thread:

M12

5









#### **ACCESSORIES**



Suitable for all robot types with ISO pitch circle and combinable with many different grippers for machine loading.

LWR50L Electrical angle flange solution for the MATCH end-of-arm ecosystem for IO-Link grippers.

Compatible grippers:

GEP2000, GEH6000, GPP5000IL, GEP5000,

HRC-03



#### AR2000

Pneumatic angle flange solution for

machine loading.

Compatible grippers: GPP5000, GPD5000



#### AR2000

Valve disc for electrical control of

pneumatic grippers.

Compatible grippers: GPP5000, GPD5000

#### ZIMMER GROUP - THE KNOW-HOW FACTORY

OUR KNOW-HOW FACTORY WORKS WITH ALL INDUSTRIES AND DELIVERS EVERYTHING FROM A SINGLE SOURCE. OUR PRODUCT RANGE IS FAR REACHING, BOTH IN ITS DEPTH AND ITS BREADTH.

DO YOU HAVE A DEVELOPMENT PROBLEM? WE'LL SOLVE IT! SET US A CHALLENGE IN RESEARCH AND DEVELOPMENT. COUNTLESS INNOVATIONS ORIGINATE FROM OUR COMPANY. WE ARE ENTHUSIASTIC ABOUT NEW PRODUCTS AND PRIDE OURSELVES ON OUR CORPORATE PIONEERING SPIRIT.

#### **CONTACT - WORLDWIDE**

With our current 17 global subsidiaries and partners in over 125 countries, we offer the excellent service of a technology leader. We look forward to hearing from you!



#### ZIMMER GROUP SYSTEM TECHNOLOGY – THE SPECIALISTS FOR CUSTOM SOLUTIONS

With over 30 years of development experience, the system technology develops special solutions for handling and automation.



www.zimmer-group.com/en-us/contact

www.zimmer-group.com/en-us/system-technology

#### HERE FOR YOU 24/7/365 – OUR VIRTUAL TRADE SHOW BOOTH

With impressive features such as an animated camera flight, clickable information hotspots and 3D models that can be rotated, we guarantee that you will be thrilled—virtually.



#### **OUR NEW PRODUCTS**

Zimmer Group is renowned as an innovator and for its pioneering spirit. Accordingly, each year we can offer new innovative and individual solutions. For current product highlights, refer to:



www.zimmer-group.com/en-us/expo www.zimmer-group.com/en-us/innovations

HEADQUARTERS: ZIMMER GROUP

Am Glockenloch 2 DE 77866 Rheinau T +49 7844 9139-0 F +49 7844 9139-1199 info.de@zimmer-group.com www.zimmer-group.com

